User Manual

Right To Information

(RTI)

CITIZEN MODULE

Department of Personnel & Training, National Informatics Centre M/o Personnel, Public Grievances & Pensions, D/o Information Technology North Block, New Delhi-110001 M/o Comm. & IT, Govt. of India



Citizen Module

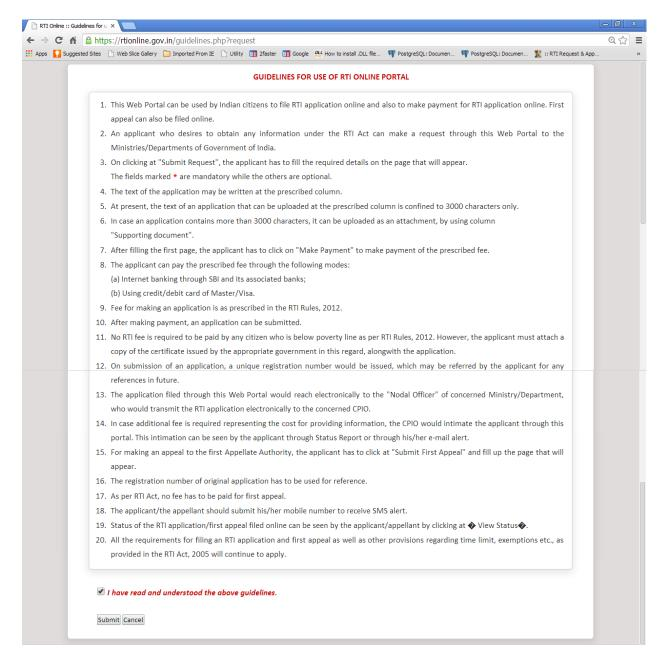
This is the home screen of citizen module.

→ C' 🔒 rtionline.	Select Language: English V Public Author RTIOr	Version 2.0
	An Initiative of Department of Personnel & Training, Gove Home Submit Request Submit First Appeal View Status View History	rnment of India
	Applicants can now pay the prescribed RTI fee or Additional f	
	NCT Delhi. If filed, the application would be returned, without refund of amount.	
	This is a portal to file RTI applications/first appeals online along with payment gateway. Payment can be made through internet banking of SBI, debit/credit cards of Master/Visa and RuPay cards. Through this portal, RTI applications/first appeals can be filed by Indian Citizens for all Ministries/Departments and other Public Authorities of Central Government. RTI applications/first appeals should not be filed for other Public authorities under	
ionline.aov.in/reauest/statu	Central/State Govt. through this portal. Please read instructions carefully while submitting request/appeal. Click here>View History to view your past Request/	Appeal details.
	Help Desk : For any query or feedback related to this portal, Please contact at 011-24622461, during normal office (9:00 AM to 5:30 PM, Monday to Friday except Public Holidays) or send an email to helprtionline-dopt[at]nic[do	
	Home National Portal of India Complaint & Second Appeal to CIC FAQ Copyright © 2013. All rights reserved. Designed, Developed and Hosted by National Informatics Centre, New Delhi	



For submitting RTI application, submit **request** option has to be clicked. On clicking on submit request option **"GUIDELINES FOR USE OF RTI ONLINE PORTAL**" screen will be displayed. This screen contains various guidelines for using RTI online portal.

Citizen has to click on the checkbox *"I have read and understood the above guidelines."* and then click on submit button.



Then **Online RTI Request Form** screen will be displayed. This form can be used to file an online RTI.

ANN		RTI Online
सत्यमेव जयते	An Initiative of Department of Pe	Version 2.0 ersonnel & Training, Government of India
ome Submit Request Submit First Appeal View Statu	s View History	
ıblic Authorities available in portal since last 30 days are :- All	india Institute of Avurveda. Department of Biot	echnology. National Institute of Indian Med
rerseas Indian Affairs and M/o External Affairs have been mer		
Online RTI Request Form Note:Fields marked with * are Mandatory.		
	Search Pu	Iblic Authority
Public Authority Details :-		me or part of name of public authority
* Select Ministry/Department/Apex body	Select	v)
* Select Public Authority (Your Request will be filed with this selected Public Authority)	Select	~
Personal Details of RTI Applicant:-:-		
*Name		
*Gender	Gender-	
	O Male O Female O Third Gender	
* Address		
Records	Enter nincode	
Pincode Country	Enter pincode	
State	Select	
Status	Rural	
Educational Status	Literate	
Phone Number	+91 Tenter phone number	0
Mobile Number (For receiving SMS alerts)	+91 Enter mobile number	0
* Email-ID	e.g user@domain.com	0
* Confirm Email-ID		0
Request Details :-		
Citizenship (Only Indian citizens can file RTI Request application)	Indian	
* Is the Applicant Below Poverty Line ?	Select	

Ministry or Department for which the applicant wants to file an RTI has to be selected from **Select Ministry/Department/Apex body** dropdown field.

Applicant will receive **sms alerts** in case he/she provides mobile number. The fields marked * are mandatory while the others are optional.

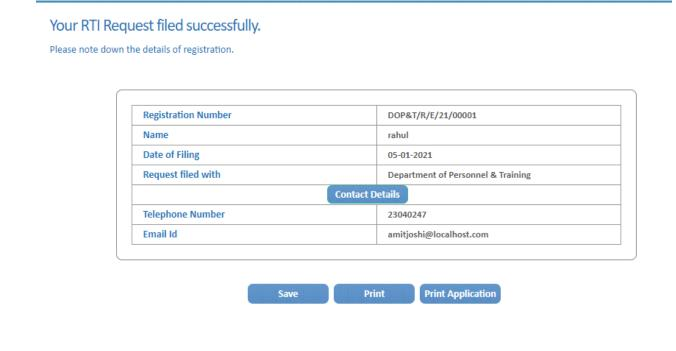
If a citizen belongs to BPL category he/she will select the option **Yes** in **"Is the Applicant Below Poverty Line?"** field and he/she has to upload BPL card certificate in **Supporting document field.**

- 1. **Supporting document** should be in **PDF** format and upto **1MB**.
- 2. No RTI fee is required to be paid by any citizen who is below poverty line as per RTI Rules,2012.

Suggested Sites 🗋 Web Slice Gallery 🦳 Imported From IE 📋 Utility 📳 2fast	ter 🛐 Google 🔐 How to install .DLL file 🏘 PostgreSQL: Do	ocumen 👎 PostgreSQL: Documen 🌋 :: RTI Request & App	
* Is the Applicant Below Poverty Line ?	Yes •		T
BPL Card No. (Proof of BPL may be provided as an attachment)			-
Year of Issue		0	
Issuing Authority			
(Enter Text for RTI Request application upto 3000 character	s)		_
Note:- Only alphabets A-Z a-z number 0-9 and specie	ıl characters , () / @ : & \ % are allowed	in Text for RTI Request application.	
* Text for RTI Request application		0/3000 Characters entered	
* Supporting document (only pdf upto 1 MB)	Choose File No file chosen		-
	26bbn4		

In **case of BPL category** the applicant has to click on submit button, to submit the RTI application.

On submission of the application, a unique registration number would be issued, which may be referred by the applicant for any references in future.



If a citizen belongs to Non BPL category, he/she will select the option **NO** in **"Is the Applicant Below Poverty Line?"** field and has to make a payment of **RS 10** as prescribed in the RTI Rules, 2012.

The applicant can pay the prescribed fee through the following modes:

- (a) Internet banking through SBI and its associated banks;
- (b) Using credit/debit card of Master/Visa.

	er 👖 Google 🕮 How to install .DLL file 🤎 PostgreSQL: Documen 🤎 PostgreSQL: Documen 🏌 :: RTI Request & App	
* Is the Applicant Below Poverty Line ?	NO T	
You are required to pay the RTI fee of $ eq$ 10		
(Enter Text for RTI Request application upto 3000 character	5)	
Note:- Only alphabets A-Z a-z number 0-9 and specia	l characters , () / @ : & \ % are allowed in Text for RTI Request application.	
Supporting document (only pdf upto 1 MB)	0/3000 Characters entered	
* Enter security code	26bbn4 Can't read the image? click <u>here</u> to refresh	
	Make Payment Reset	

"Text for RTI Request application" should be upto 3000 **characters**. If the text of RTI application is more than 3000 characters then RTI application can be uploaded in Supporting **document** field.

Note:- Only alphabets A-Z a-z number 0-9 and special characters , . - _ () / @ : & $\$ are allowed in Text for RTI Request application.

After filling all the details in the form click on Make Payment button.

On clicking Make Payment button Online Request Payment form will be displayed.

The payment mode can be selected in this form.

Payment mode can be:

- 1. Internet Banking
- 2. Credit or Debit Card / RuPay Card

nline Request P	Submit First Appeal View Status View I	
line Request P		and back button of browser.
in c		eived, registration number would be sent to you later after reconcilation.
	DO NOT REGISTER ANOTHER F	REQUEST FOR THE SAME INFORMATION
NAME	rahul	RTI Fee : ₹ 10
Payment Mode	O Internet Banking	O Credit or Debit Card / RuPay Card
	o memer bonning	Back

Select the Internet Banking and select Bank

	De net une Defense	
		sh and back button of browser.
In case an		aceived, registration number would be sent to you later after reconcilation.
	DO NOT REGISTER ANOTHER	
NAME	rahul	RTI Fee : ₹ 10
Payment Mode	Internet Banking	C Credit or Debit Card / RuPay Card
ase select your Bank		
	State Bank of India	
to: After clicking on the	"Day" button, you will be directed to SS	BI Payment Gateway for payment. After completing the payment process, yo
te: After clicking on the	Pay button, you will be directed to se TI Online Portal to view the details of y	
		The second se

After clicking on the "**Pay**" button, applicant will be directed to SBI Payment Gateway for payment. After completing the payment process, applicant will be redirected back to RTI Online Portal.

												BI N E
LOGIN (CARE: username and password are case sensitive)					ONLIN	IE VIR	TUAL	KEYBO	DARD	1		
O Personal Banking		1	0	#	\$	%	^		()	_	+
Corporate Banking / yono BUSINESS		8	2	4	6	7	5) 9	1	3		
User Name *		w	q	r	e	u	P	i y	0	{	}	
User name	f		d	a	8		h .	i k		1		1
			X APS LO	z	m	n	b · CLE			:		
Password *			APS LO					AK				
LOGIN RESET SCLAIMER: e privity of contract is between you and the service provider. Bank is only facilitating a	payment mechanism and i	is not res	sponsible	e for any	y deficie	ncy by	the serv	ice prov	ider.			
Click here to abort this transaction and return to the RTI Online Payme	nt site.											
						/		9	TH			
Mandatory fields are marked with an asterisk (*)								VeriS				

Select Credit or Debit Card / RuPay Card

ma Submit Request	Submit First Appeal View Status View His	An Initiative of Department of Personnel & Training, Government of Ind
Online Request P	ayment Form	
	Do not use Refresh an	d back button of browser.
In ca	and the second	rd, registration number would be sent to you later after reconcilation.
	DO NOT REGISTER ANOTHER REC	CEST FOR THE SAME INFORMATION
NAME	rahul	RTI Fee : ₹10
Payment Mode	O Internet Banking	Credit or Debit Card / RuPay Card
	the "Pay" button, you will be directed to SBI Pa to RTI Online Portal to view the details of your	syment Gateway for payment. After completing the payment process, yo application
vin be redirected back	to KH Online Portal to view the details of your	application.

After clicking on the "Pay" button, applicant will be directed to SBI Payment Gateway for payment. After completing the payment process, applicant will be redirected back to RTI Online Portal.

ET ET	तीय स्टेट बैंक 2 Bank of India र भारतीय का बैंक NKER TO EVERY INDIAN			
Merchant	RTIOnline	Website	https://rtionline.gov.in	
Amount	Rs 10.00	Track Id	DOPATR20210000001	10
Pay by				
Card Details				
Card Number				
Expiry Date	MM 🗸	YYYY 🗸 🔞		
Card Holders Nar	ne			
cvv)	and a second sec	
Type the charact	ers	3 MQ 8 N 幸 🔞		
		Pay Cancel		

On submission of the application, a unique registration number would be issued, which may be referred by the applicant for any references in future.

The applicant will get an email and sms alert (if mobile no. provided) on submission of application.

Your RTI Request filed successfully.

Please note down the details of registration.

Registration Number	DOP&T/R/E/21/00001
Name	rahul
Date of Filing	05-01-2021
Request filed with	Department of Personnel & Training
	Contact Details
Telephone Number	23040247
Email Id	amitjoshi@localhost.com



The application filed through this Web Portal would reach electronically to the **"Nodal Officer"** of concerned Ministry/Department, who would transmit the RTI application electronically to the **concerned CPIO**.

SUBMIT FIRST APPEAL

For submitting First Appeal application, **Submit First Appeal** option has to be clicked. On clicking on this option **"GUIDELINES FOR USE OF RTI ONLINE PORTAL"** screen will be displayed. This screen contains various guidelines for using RTI online portal.

Citizen has to click on the checkbox *"I have read and understood the above guidelines."* and then click on submit button.

GUIDELINES FOR USE OF RTI ONLINE PORTAL
1. This Web Portal can be used by Indian citizens to file RTI application online and also to make payment for RTI application online. First appeal can also be filed online.
2. An applicant who desires to obtain any information under the RTI Act can make a request through this Web Portal to the
Ministries/Departments of Government of India.
3. On clicking at "Submit Request", the applicant has to fill the required details on the page that will appear.
The fields marked * are mandatory while the others are optional.
4. The text of the application may be written at the prescribed column.
5. At present, the text of an application that can be uploaded at the prescribed column is confined to 3000 characters only.
 In case an application contains more than 3000 characters, it can be uploaded as an attachment, by using column "Supporting document".
7. After filling the first page, the applicant has to click on "Make Payment" to make payment of the prescribed fee.
8. The applicant can pay the prescribed fee through the following modes:
(a) Internet banking through SBI and its associated banks;
(b) Using credit/debit card of Master/Visa.
9. Fee for making an application is as prescribed in the RTI Rules, 2012.
.0. After making payment, an application can be submitted.
1. No RTI fee is required to be paid by any citizen who is below poverty line as per RTI Rules, 2012. However, the applicant must attach a
copy of the certificate issued by the appropriate government in this regard, alongwith the application.
2. On submission of an application, a unique registration number would be issued, which may be referred by the applicant for any
references in future.
3. The application filed through this Web Portal would reach electronically to the "Nodal Officer" of concerned Ministry/Department,
who would transmit the RTI application electronically to the concerned CPIO.
4. In case additional fee is required representing the cost for providing information, the CPIO would intimate the applicant through this
portal. This intimation can be seen by the applicant through Status Report or through his/her e-mail alert.
5. For making an appeal to the first Appellate Authority, the applicant has to click at "Submit First Appeal" and fill up the page that will appear.
.6. The registration number of original application has to be used for reference.
.7. As per RTI Act, no fee has to be paid for first appeal.
8. The applicant/the appellant should submit his/her mobile number to receive SMS alert.
.9. Status of the RTI application/first appeal filed online can be seen by the applicant/appellant by clicking at � View Status�.
10. All the requirements for filing an RTI application and first appeal as well as other provisions regarding time limit, exemptions etc., as provided in the RTI Act, 2005 will continue to apply.

Then **Online RTI First Appeal Form** screen will be displayed.

box given below.
box given below.
0
671945
Submit Reset

Applicant can enter Request Registration no., Email Id and security code in *Online RTI First Appeal Form.*

On clicking on submit button Online RTI First Appeal Form will be displayed.

Select Lan	guage: English Y		Public Authorities Available
	An Initiative of Department of		RTI Online Version 2 nnel & Training, Government of Ind
ome Submit Request Submit First Appeal View Statu	s View History 🕮 User Manual FAC	2	
Online RTI First Appeal Form Note:Fields marked with * are Mandatory. Public Authority Details :-			
* Select Ministry/Department/Apex body	Department of Personnel & Training		~
Personal Details of Appellant:-			
* Request Registration Number	DOP&T/R/E/20/07619	0	
* Request Registration Date	26/11/2020		
Name	Rahul Bansal)	
	SARDARSHAHAR	1	
	DIST CHURU RAJ	Ň	
Pincode	331403		
Country	● India Other		
State	Rajasthan 🔻		
Status	Rural Urban		
Educational Status	O Literate		
Phone Number	+91 1564224652		0
Mobile Number (For receiving SMS alerts)	+91 9460605417		0
* Email-ID	maniramsharma@gmail.com	0	
Appeal Details :-	-		
Citizenship (Only Indian citizens can file RTI Request application)	Indian	•	
* Is the Applicant Below Poverty Line ?	NO T		
* Ground For Appeal	Select	•	
Enter Text for RTI first appeal application upto 500 characters	5)		
Note:- Only alphabets A-Z a-z number 0-9 and special c		n Text j	for RTI first appeal application.
* Text for RTI first appeal application		(3000.0	haracters entered
Supporting document (only pdf upto 1MB)	Choose File No file chosen		
* Enter security code	nb84mz		
	Can't read the image? click <u>here</u> to refresh		

The applicant can select reason for filing appeal application from **Ground For Appeal** dropdown field.

* Email-ID	maniramsharma@gmail.com	0
ppeal Details :-	mania ansia ma@Binali.com	-
Citizenship (Only Indian citizens can file RTI Request application)	Indian •	
* Is the Applicant Below Poverty Line ?	NO T	
* Ground For Appeal	Select	
nter Text for RTI first appeal application upto 500 characters)	Select	
Note:- Only alphabets A-Z a-z number 0-9 and special cho	Refused access to Information Requested No Response Within the Time Limit	I first appeal application.
* Text for RTI first appeal application	Unreasonable amount of Fee required to Pa Provided Incomplete,Misleading or False Inf Any Other ground	
	0/30	00 Characters entered
Supporting document (only pdf upto 1 MB)	Choose File No file chosen	
* Enter security code	nb84mz	
	REGISERED REGISERED REGISERED REGISERED	

"Text for RTI first appeal application" should be upto **3000 characters**. If the text of RTI first appeal application is more than 3000 characters then RTI appeal application can be uploaded in **Supporting document** field.

Note:

1. Only alphabets A-Z a-z number 0-9 and special characters , . - _ () / @

: & ? \% are allowed in Text for RTI Request Application.

- 2. Supporting document should be in **PDF** format upto **1MB**.
- 3. As per RTI Act, no fee has to be paid for first appeal.

On submission of the application, a **unique registration number** would be issued, which may be referred by the applicant for any references in future.

Your RTI Appeal filed successfully.

Please note down the details of registration.

Registration Number	DOP&T/ <u>A</u> /E/21/00001
Name	rahul
Date of Filing	05-01-2021
Request filed with	Department of Personnel & Training
	Contact Details
Telephone Number	23040247
Email Id	amitjoshi@localhost.com

Save Print Print Application

The application filed through this Web Portal will reach electronically to the **"Nodal Officer"** of concerned Ministry/Department, who will transmit the RTI application electronically to the **concerned Appellate Authority**.

1



Status of the RTI application/first appeal filed online can be viewed by the applicant by clicking on **View Status**.

On clicking this option *Online RTI Status Form* will be displayed.

Home Submit Request Submit First Ap	Seal View Status View	v History US	erimandai FAG	1
Note:Fields marked with * are Mandatory.				
* Enter Registration Number		DOP&T/R/E/20/0	7619	0
* Enter Email Id * Enter Security code		769834	769834	
		Submit	Reset	refresh

Applicant can enter Registration no., Email Id and security code in *Online RTI Status Form.*

On clicking on show button Online RTI Status Form will be displayed.

		RTIONIN Version An Initiative of Department of Personnel & Training, Government of Ir
ome Submi	it Request Submit First Appeal View Statu	
	1 Status Form arked with * are Mandatory.	
	Enter Registration Number	DOP&T/R/E/20/07619
	Name	
	Date of filing	26/11/2020
	Public Authority	Department of Personnel & Training
	Status	RTI REQUEST APPLICATION RETURNED TO APPLICANT
	Date of action	02/12/2020
	Reply / Remarks :-test	
		Nodal Officer Details :-
	Telephone Number	23040247
	Email Id	sorti-dopt[at]nic[dot]in

In case of additional payment following screen will be displayed.

Registration Number	DOP&T/R/E/20/01335		
Name	Dinesh Kumar Mishra		
Date of Filing	26/12/2013		
Request filed with	Department of Personnel & Training		
Status	ADDITIONAL PAYMENT REQUIRED FOR INFORMATION as on 03/04/2014		
Additional Payment	₹ 100 Make Payment		
Remarks :- Please provide Rs 100 for p	hotocopy		
Nodal Officer Details			
Telephone Number	23094112		
Email Id	sorti-dopt@nic.in		

Additional payment can be made by clicking on Make Payment link.

Then the applicant will be directed to payment gateway.

nline Request P		and back button of browser.
	DO NOT REGISTER ANOTHER R	vived, registration number would be sent to you later after reconcilation.
Payment Mode	C Internet Banking	Credit or Debit Card / RuPay Card
AME ayment Mode	rahul	RTI Fee : ₹ 10 Credit or Debit Card / RuPay Card

In case the document attached at the time of filing RTI Request is not accessible, then the following screen will be displayed in view status.

Registration Number	DOP&T/R/E/20/01335
Name	kamal kumar soni
Date of Filing	04/02/2014
Request filed with	Department of Personnel & Training
Status	SUPPORTING DOCUMENT REQUIRED FROM APPLICANT as on 03/04/2014
Remarks > The document attached at the time please be uploaded to process your RTI Request	of filing RTI Request is not accessible. The same document may t.
Upload document (anly pdf up to 1 Mil)	Choose File No file chosen Attached
Noda	Officer Details
Telephone Number	23094112
Email Id	anti-dopt@nic.in

Document can be uploaded by clicking on **choose file** option and then clicking on **Attached button**.

The following screen will be displayed when file gets uploaded successfully.

File	upload successfully		
* Enter RegistrationNo.		0	
* Enter Email Id			
* Enter Security code	rpknj7		
	Can't read the image? click <u>here</u> to refresh		
	Show Reset		
Home National Portal of Inc	lia Complaint & Second Appeal to C	Ις Ι ΕΔΟ	
	, Developed and Hosted by National Inform		

In case RTI Request Application is returned to applicant following screen will be displayed.

(
Registration Number	DOP&T/R/E/20/01335
Name	S. Sharma
Date of Filing	04/02/2014
Request filed with	Department of Personnel & Training
Status	RTI REQUEST APPLICATION RETURNED TO APPLICANT as on 03/04/2014
applications for the public authorities of your RTI application is meant for a public	ines for use of this portal, this facility is not available for filing RTI under the State Governments, including Government of NCT Delhi. Since olic authority under the State Government, the same is returned herewith. terned public authority under the State Government.
	Nodal Officer Details
Telephone Number	23094112
Email Id	sorti-dopt@nic.in

RTI application will be returned to applicant without refund of amount in case RTI applications are filed for public authorities, under the state governments including Government of NCT, New Delhi.

In case RTI Request Application is transferred to other public authority following screen will be displayed.

Registration Number	DOP&T/R/E/20/01335			
Name	mahendrajoshi			
Date of Filing	20/01/2014			
Request filed with	Department of Personnel & Training			
flat.	REQUEST TRANSFERRED TO OTHER PUBLIC AUTHORITY as			
Status	on 03/04/2014			
Details of Public Autority :- Ministry of	Home Affairs.			
vide registration number :- MHOME/R/2014/80106 respectively.				
Note:- Further details will be available of	n viewing the status of the above-mentioned new request registration			
number.				
	Nodal Officer Details			
Telephone Number	23094112			
Email Id	sorti-dopt@nic.in			

New Registration no will be generated in this case and applicant can see the status of his application by using this new registration no.

In case RTI Request Application is forwarded to multiple CPIOs following screen will be displayed.

ids marked with * are Mandatory.	
Registration Number	DOP&T/R/E/20/01335
Name	Suresh Chandra Gupta
Date of Filing	29/10/2013
Request filed with	Department of Personnel & Training
Status	REQUEST FORWARDED TO CPIO as on 83/94/2014
Details of CPIO := Telephone Number:- , Email Id:- Note := You are advised to contact the above mentione	ed officer for further details.
Your RTI application has been forwarded to multiple CPIOs	Click here to view details
Nodal Office	Details
Telephone Number	23094112
Email Id	sorti-dopt@nic.in

On clicking on link Click here to view details following screen will be displayed.

Status of RTI Request							
5.No.	Registration Number	CPIO Telephone Number & Email	Current Status	Status Date	Remarks (If any)	Document (If any)	
1	DOP&T/R/E/20/07619		REQUEST FORWARDED TO CPIO	03/04/14			
2	DOP&T/R/E/20/07619/1	23040341 usestal@nic.in	REQUEST FORWARDED TO CPIO	03/04/14			
3	DOP&T/R/E/20/07619/2	011-24624722 dsweifare-dopt@nic.in	REQUEST FORWARDED TO CPIO	03/04/14			
4	DOP&T/R/E/20/07619/3		REQUEST FORWARDED TO CPIO	03/04/14			

For eg.

If RTI application is forwarded to four CPIOs by Nodal officer, four registration numbers will be generated.

i.e

- 1. DOP&T/R/E/20/07619
- 2. DOP&T/R/E/20/07619/1
- 3. DOP&T/R/E/20/07619/2
- 4. DOP&T/R/E/20/07619/3

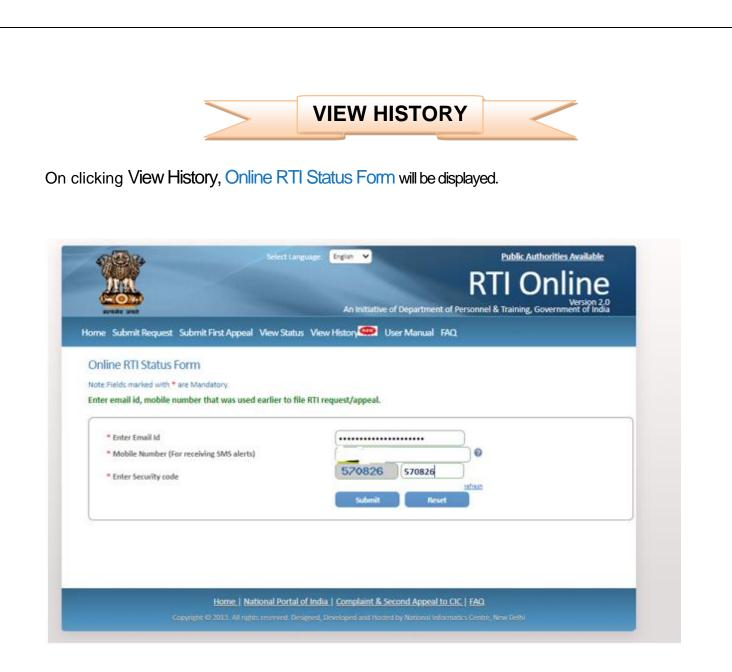
The application gets divided in four parts and the applicant can see status of these 4 parts by using four different registration numbers.

Four replies will be received by the applicant.

In case the applicant is not satisfied with the reply of a particular CPIO, then appeal needs to be filed for that particular registration no.

Eg.

If the applicant is not satisfied with reply of registration no DOP&T/R/2013/65132/1 then he/should file an appeal for registration no DOP&T/R/2013/65132/1 and not for original registration no DOP&T/R/2013/65132.



Citizens can enter Email id, Mobile number and Security code in this form and then click on **submit button**.

Then **Online RTI Status Form** will be displayed where citizen can enter **OTP** received in email & Mobile Number and click on **submit** button.

A BA	Select Language: English V Public Authorities Availab	
	An Initiative of Department of Personnel & Training, Government of I	2.0
Home Submit Request S	ubmit First Appeal View Status View History	
Online RTI Status Fo	rm (इतिहास देखने के लिए ओटीपी फॉर्म)	
	* OTP (ओटीपी):	
	Submit Reset	
	Home National Portal of India Complaint & Second Appeal to CIC FAQ	
	vright © 2013. All rights reserved. Designed, Developed and Hosted by National Informatics Centre, New Delhi	

After clicking on	submit button	following so	creen will be	displayed.
	••••••••			

ome Submit Request S	Submit First Appeal View St	tatus View His	tory 🏧 User Manual	FAQ	
UserName :- 🛤	-			Email :-	
	Request/Ap	opeal Status as	on 05-01-2021		
	Requ	ests	Appeals		
	Registered	[3]	Registered	[0]	
	Disposed of	[3]	Disposed of	[0]	
	Pending	[0]	Pending	[0]	

Citizens can see the Registered Requests, Disposed of Requests, Pending Requests, Registered Appeals, Disposed of Appeals and Pending Appeals.

ome Submitl	Request Submit First Appeal \	View Status View Histor	ry 🏧 User Manual	FAQ
ist of Requ	entries			Search:
S.No. 👙	Registration Number 👙	Name	Date of Receipt	Status (Status date)
1	DOP&T/R/E/20/07619	Rahul Bansal	26/11/2020	RTI REQUEST APPLICATION RETURNED TO APPLICANT (02/12/2020)
2	DOP&T/R/E/20/02760	Rahul Bansal	27/05/2020	RTI REQUEST APPLICATION RETURNED TO APPLICANT (01/06/2020)
3	DOP&T/R/E/20/02749	Rahul Bansal	26/05/2020	RTI REQUEST APPLICATION RETURNED TO APPLICANT (31/05/2020)

i.e.: On clicking on **Registered Requests** following screen will be displayed.

Please note that the format of registration number is as follows- AAAAA/B/C/DD/EEEEE where

- AAAAA Public Authority Code
- **B R** for Request and **A** for Appeal
- C E Online Receipt
- P Physical Receipt
- **T** Transfer From Other Public Authority
- X Part Transfer Cases
- L Legacy Receipt
- **DD** Last two digits of year
- **EEEEE** 5 digits serial number